

Last Updated on October 31, 2023 by Chuck Wilson

Golf Cart Customization

Golf Cart Customization: **Golf carts** have evolved into versatile vehicles. These vehicles now cater to daily activities beyond just **golfing**. Through the art of **customization**, one can truly express individuality. More than aesthetics, customization ensures the achievement of optimized **performance**. For those seeking enhancements, options abound: from paint colors to lift kits, and even lithium <u>battery</u> upgrades. Leading brands, such as **Yamaha**, **E-Z-GO**, and <u>Club</u> **Car**, provide an extensive range of components and add-ons. With their offerings, designing a personalized **cart** becomes an exciting endeavor. As you navigate this world of customization, rest assured, we're here to guide you every step of the way.

Key Takeaways

- Golf carts have evolved beyond their traditional use on golf courses, and are now often customized for personal use, reflecting the owner's style and specific needs.
- Choosing a brand for your golf cart is important, with brands like Yamaha, Club Car, and E-Z-GO known for their quality and variety of customization options.

- The choice between electric and gas golf carts depends on your specific needs, with electric carts being quieter and more eco-friendly, and gas carts offering more power for off-road use.
- Customizing a golf cart can involve a variety of options, including seat customizations, lighting and electrical upgrades, tire and wheel customizations, and battery choices.
- Going beyond basic customizations can involve aesthetic enhancements like custom paint jobs and body kits, innovative lighting solutions, luxury seating and interior upgrades, and high-performance upgrades.
- Building a custom golf cart involves a clear vision of what you want, choosing a base model, selecting the right parts and accessories, and either a DIY or professional customization approach.
- Maintaining a custom golf cart is crucial for its longevity, with regular servicing recommended
 at least once a year or every six months for heavily used carts. Legal restrictions on custom
 golf carts can exist in certain areas, so it's important to check local regulations if you plan to
 use your cart on public roads.
- The cost of maintaining a custom golf cart can vary, but investing in high-quality components and regular maintenance can help reduce long-term expenses.
- Upgrading a golf cart to be street-legal is possible, and often involves adding features like seat belts, mirrors, and headlights.

Golf Cart Basics

Golf carts, often simply referred to as "golf cars" by purists, have evolved significantly over the years. Initially designed to carry golfers and their equipment across the vast expanse of golf courses, these vehicles have now found their way into various terrains and purposes.

Golf vs. Golf Cart

While 'golf' relates to the sport we all know and love, a 'golf cart' is the vehicle that enhances the experience. It's essential to differentiate between the two, especially when diving into customization.

Electric vs. Gas Golf Carts

The age-old debate of electric vs. gas golf carts continues today. Electric carts, powered by batteries (often lithium for modern models), are known for being quieter and more environmentally friendly. On the other hand, gas golf carts, running on traditional fuel, offer more

power and can be more suitable for rugged terrains. Your choice between the two should relate to your specific needs, whether it's for the golf course, off-road adventures, or street-legal drives around town.

Brands play a pivotal role in the customization journey. With established names like Yamaha, E-Z-GO, and Club Car, you're not just choosing a brand; you're selecting quality, warranty, and years of craftsmanship. Each brand offers a unique selection of models, each with its customization options. So, whether you're looking to build a golf cart from scratch or customize an existing one, these brands have got you covered.

Choosing the Right Custom Golf Cart

The world of golf carts is vast, and with so many options available, it can be overwhelming to choose the perfect one. However, with a bit of guidance and understanding of your needs, you can find the ideal cart that's both functional and a reflection of your style.

Brand Considerations

When it comes to golf carts, brand matters. Established names like Club Car, Yamaha, and E-Z-GO are not just about the logo; they represent years of quality, innovation, and trust. Each brand offers a unique set of features, designs, and customization options. For instance, Club Car is known for its luxury models and high-quality craftsmanship, while E-Z-GO boasts efficient electric models with long-lasting batteries.

Luxury vs. Standard

Golf carts come in various styles, from the basic models to the luxurious ones that resemble high-end cars. Luxury carts often come with advanced features, plush seats, state-of-the-art sound systems, and custom paint jobs. On the other hand, standard carts are more about functionality, ensuring you get from point A to B efficiently. Your choice will depend on your budget, needs, and, of course, your personal style.



MODZ® FS2 Custom Golf Cart Front Seat for Club Car Precedent/Onward/Tempo...



- Fits Club Car Precedent / Onward / Tempo [2004-Up] Golf Carts
- [High Quality Marine-Grade Vinyl] has exceptional moisture resistance. Highly stain-resistant, Marine...



\$ 599.95

Online Platforms

The digital age has made it easier than ever to customize your golf cart. Numerous online platforms offer a plethora of accessories, parts, and even full-service customization options. Whether you're looking for specific parts like <u>lift kits</u>, <u>lights</u>, or <u>tires</u>, or you want to view a gallery of custom builds for inspiration, the online world has it all. Plus, with customer reviews and ratings, you can ensure you're making an informed decision.

Remember, customizing a golf cart is not just about aesthetics; it's about creating a vehicle that resonates with your personality and meets your specific needs. So, whether you're in the business of golf carts, looking for a unique vehicle for your property, or simply want to stand out on the golf course, there's a custom golf cart out there waiting for you.

Key Customization Options

Golf carts, once seen as simple vehicles for the course, have now become a canvas for personal expression and functionality. With the right customization options, you can transform a basic cart into a reflection of your personality and needs.

Seat Customizations

One of the most noticeable customizations you can make is to the seats. Whether you're looking for plush, luxury seating or practical, durable options, there's a seat design out there for you. Additionally, rear seats can be added for extra passengers or converted into a utility bed for carrying equipment.

Lighting and Electrical Options

Safety and aesthetics go hand in hand when it comes to lighting. From basic headlights to LED underglow lights, the options are vast. Not only do they enhance the look of your cart, but they also ensure you can safely drive in low-light conditions. Additionally, electrical upgrades can include features like USB ports, ensuring your devices stay charged on the go.

Tire and Wheel Customizations

Tires and wheels play a crucial role in both the functionality and look of your golf cart. Whether you're aiming for a rugged off-road look with lift kits or a sleek, street-legal style, there's a tire and wheel combo to match. Remember, the right tire selection is also essential for the terrain you'll be driving on.

Battery Choices

The heart of any electric golf cart is its battery. Traditional lead-acid batteries have been the standard for years, but with the advent of lithium batteries, golf cart owners now have a more efficient and long-lasting option. While they might be an investment upfront, they offer longer drives and quicker charge times.

Customizing a golf cart is more than just making it look good; it's about tailoring it to your specific needs and ensuring it serves its purpose, whether that's on the golf course, around a community, or even off-road adventures.

The Process of Building a Custom Golf Cart

Building a custom golf cart is an exciting journey, allowing you to bring your vision to life.

Whether you're starting from scratch or upgrading an existing cart, the process can be both rewarding and intricate.

Starting with a Vision

Before diving into the customization, it's essential to have a clear idea of what you want. Are you aiming for a luxury ride to impress your friends at the golf club? Or perhaps a rugged vehicle for off-road adventures? Your vision will guide the choices you make throughout the build.

Choosing a Base Model

While many opt to customize an existing golf cart, starting with a new base model can offer a clean slate. Brands like Yamaha, Club Car, and E-Z-GO provide various models, each with its unique features and benefits. Your choice will depend on your budget, desired features, and to extent of customization you're planning.

Selecting the Right Parts and Accessories

With your base model in hand, it's time to dive into the world of parts and accessories. From lift kits and custom tires to unique paint jobs and plush seating, the options are vast. It's crucial to choose quality parts that align with your vision and ensure the longevity of your custom build.

Professional vs. DIY Customization

While many golf cart enthusiasts opt for a DIY approach, seeking professional help can ensure a seamless customization process. Professionals not only have access to a wider range of parts but also possess the expertise to ensure each modification is done correctly.

Final Touches and Quality Check

Once your golf cart is customized, it's essential to do a thorough quality check. Ensure all parts are securely fitted, the electrical systems are functioning correctly, and the overall look aligns with your vision. It's also a good idea to take it for a test drive, ensuring everything runs smoothly.

Building a custom golf cart is not just a project; it's a journey of creativity and personal expression. With the right approach and quality parts, you can create a unique vehicle that stands out and serves its purpose for years to come.

The heart of any electric golf cart is its <u>battery</u>. Traditional lead-acid batteries have been the standard for years, but with the advent of lithium batteries, golf cart owners now have a more efficient and long-lasting option. While they might be an investment upfront, they offer longer drives and quicker charge times.

Customizing a golf cart is more than just making it look good; it's about tailoring it to your specific needs and ensuring it serves its purpose, whether that's on the golf course, around a

community, or even off-road adventures.

Going Beyond Basic Customizations

In the realm of golf carts, customization has evolved from mere functional tweaks to an art fo While basic modifications can enhance the utility of a golf cart, going beyond these can transform your cart into a unique masterpiece that stands out in any crowd.

Elevating Aesthetics with Paint and Body Kits

One of the most immediate ways to make a statement is through the exterior appearance of your golf cart. Opting for a <u>custom paint job</u> allows you to infuse your personality into your vehicle. Whether you prefer a sleek matte black, a vibrant racing stripe design, or even intricate patterns and graphics, the sky's the limit.

Complementing the paint job, body kits can redefine the shape and structure of your golf cart. From sporty aerodynamic kits to rugged off-road looks, these kits can drastically alter your cart's appearance and functionality.

Innovative Lighting Solutions

While lights are essential for nighttime visibility, they can also serve as a design element. LED underglow lights, custom headlamps, and even illuminated logo signs can add a touch of sophistication and style. These lighting solutions not only enhance safety but also add a futuristic appeal to your cart.

Luxury Seating and Interiors

Comfort meets luxury when you upgrade the standard seats to plush, ergonomic designs. Think heated seats for those chilly morning rides or even leather upholstery that screams luxury.

Additionally, custom floor mats, dashboard designs, and even personalized steering wheels can elevate the interior experience.

High-Performance Upgrades

Beyond aesthetics, performance upgrades can redefine your golfing experience. This includes powerful batteries for extended range, enhanced suspension systems for smoother rides, and

even upgraded motors for that extra punch of speed and power.

In conclusion, while basic customizations are great for utility, going beyond can transform your golf cart into a reflection of your style, preferences, and personality. With the myriad of customization options available today, every golf cart has the potential to be a unique masterpiece.

Lighting



LEDGlow 4pc Expandable Million...

• LEDGlow 4pc Expandable Million Color SMD LED Golf Cart Underbody Kit Creates Vibrant Multi-Color...





LEDGlow 4pc Expandable Million..

LEDGlow 4pc Expandable
 Million Color SMD LED 6
 Seater Limo Golf Cart
 Underbody Kit Creates...

a Amazon



OPT7 Aura Golf Cart Underglow LED...

• COMPATIBILE- with any electric or gas-powered golf cart with 12-volt system. If you are running a 26- or...



Lift Kits







ECOTRIC 6" Drop Axle Lift Kits for EZGO Gol..

FITMENT – Compatible
 with 1994-2001.5 EZGO
 Electric Medalist/TXT. PLEASE
 NOTE: THIS LIFT KITS CANN...

a Amazon

-8%

Hardcore Parts 6" Heavy Duty Double..

• 6" Club Car PRECEDENT 6" Heavy Duty Double A-Arm Suspension Lift Kit and 12" Black 'Venom' wheels wit...

a Amazon

6" Drop Axle EZGO Lift Kit For EZGO Golf C...

• Installing the 6" Drop Axle Lift kit will help improve yo golf cart's overall performance over trail...

-34%

a Amazon

Brush Guards



KUAFU Front Golf Cart Brush Guard Tubular..

 Great Compatibility: Our Brush Guard is Compatible with 1981-Up Club Car DS Gas and Electric Golf Cart...

a Amazon



Red Hawk BG-528 Brush Guard...

• 30-DAY RETURN POLICY/1-YEAR WARRANTY: If your order arrives and it's not exactly what you want, y...

a Amazon



MadJax Golf Cart Brush Guard for Clu...

- Black powder coated finish
- Fits Club Car Precedent
- For the driven clutch sid...


a Amazon

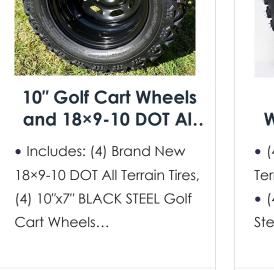
Beefy Tires

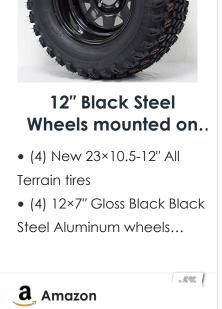


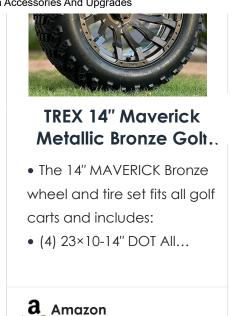












Conclusion

a Amazon

Custom golf carts have transcended beyond being mere vehicles for the golf course. Today, they represent a blend of functionality, personal expression, and luxury. Whether it's a simple modification to enhance utility or a complete transformation into a unique masterpiece, the world of golf cart customization offers endless possibilities. However, as with any investment, it's essential to prioritize quality, safety, and regular maintenance. By doing so, you ensure that your custom golf cart not only stands out but also serves its purpose efficiently for years to come. Whether you're navigating the greens or cruising through your community, a well-maintained custom golf cart is sure to turn heads and elevate your experience.

Frequently Asked Questions (FAQs)

How often should I service my custom golf cart?

Regular servicing is recommended at least once a year. However, if your golf cart sees heavy usage, consider servicing it every six months.

Can I customize my existing golf cart or do I need to buy a new one?

Absolutely! Existing golf carts can be customized and upgraded based on your preferences. Whether it's a new paint job, upgraded seats, or performance enhancements, there's a lot you

can do with your current cart.

Are there legal restrictions on custom golf carts?

Yes, some modifications might not be street-legal in certain areas. It's essential to check locaregulations, especially if you plan to use your golf cart on public roads.

How long does a custom golf cart battery last?

The lifespan of a golf cart battery depends on its type and usage. Traditional lead-acid batteries can last 4-6 years with proper maintenance, while lithium batteries can last up to 10 years.

Can I upgrade my golf cart to be street-legal?

The maintenance cost can vary based on the customizations and the quality of parts used. However, investing in high-quality components and regular maintenance can reduce long-term expenses.

Audio Transcript of This Article

0:00

Download A PDF of This Article

Tweet	Save	SHARE	MAIL	. 'RINT	Share	

Chuck Wilson